

Lecture 17: Modelling System Interactions

\rightarrow Interactions with the new system

- ♦ How will people interact with the system?
- ♦ When/Why will they interact with the system?

→ Use Cases

- \clubsuit introduction to use cases
- ♦ identifying actors
- ♦ identifying cases
- ♦ Advanced features

→ Sequence Diagrams

 $\boldsymbol{\boldsymbol{\forall}}$ Temporal ordering of events involved in a use case

University of Toronto



→ What functions will the new system provide?

- ♦ How will people interact with it?
- $\boldsymbol{\boldsymbol{\forall}}$ Describe functions from a user's perspective

→ UML Use Cases

- ♦ Used to show:
 - > the functions to be provided by the system
 - > which actors will use which functions

Seach Use Case is:

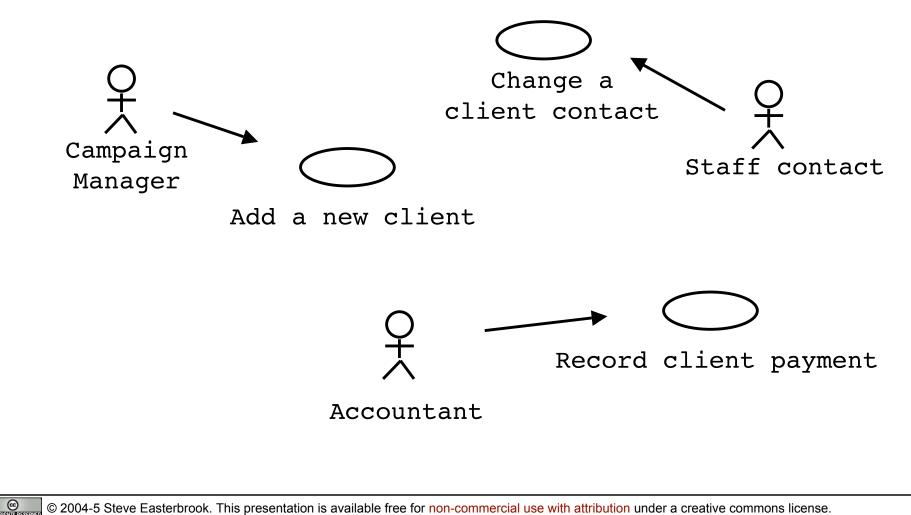
- > a pattern of behavior that the new system is required to exhibit
- > a sequence of related actions performed by an actor and the system via a dialogue.

→ An actor is:

- It anything that needs to interact with the system:
 - > a person
 - > a role that different people may play
 - > another (external) system.

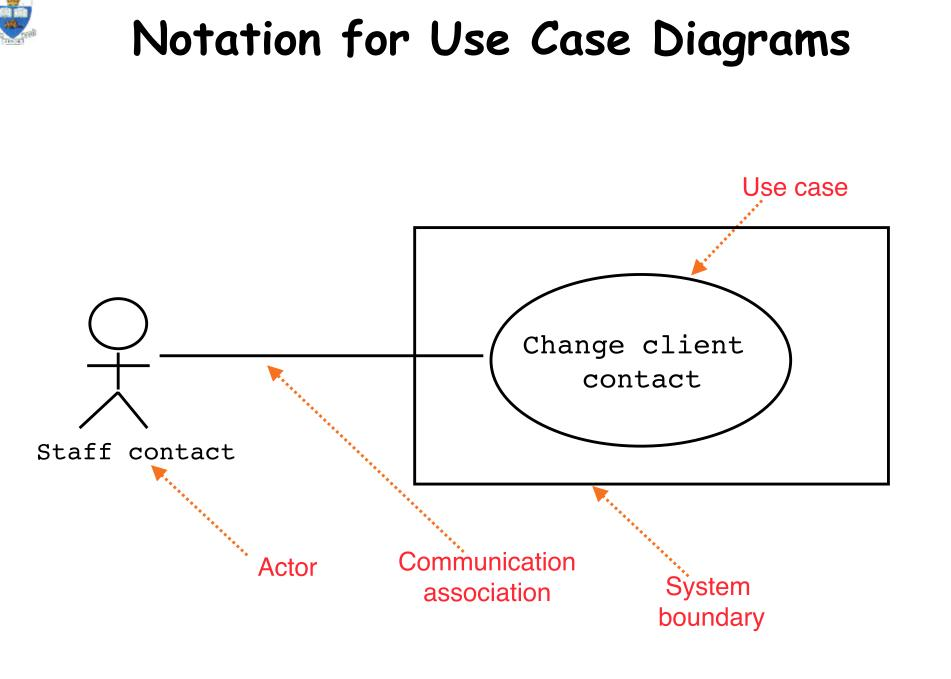
Use Case Diagrams

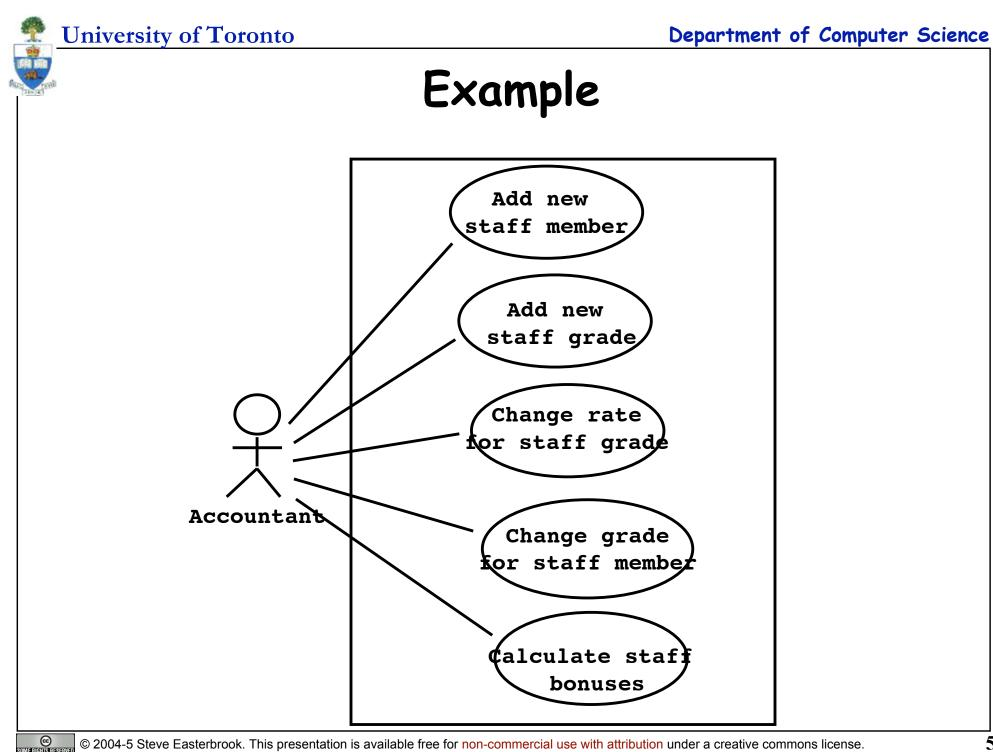
\rightarrow Capture the relationships between actors and Use Cases





Department of Computer Science







<<extends>> and <<uses>>

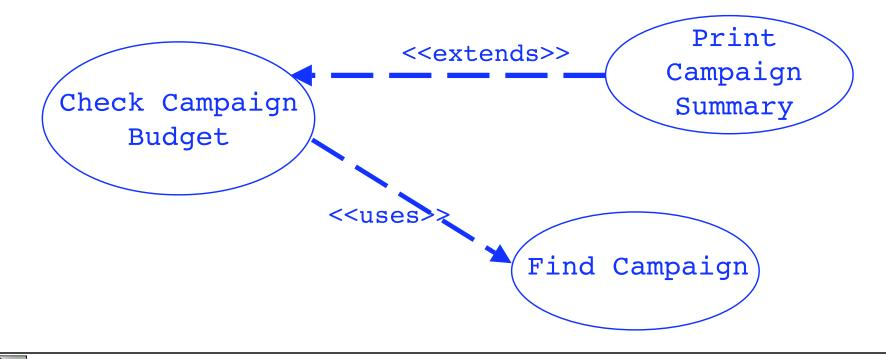
 \rightarrow <<extends>> when one use case adds behaviour to a base case

It used to model a part of a use case that the user may see as optional system behavior;

✤ also models a separate sub-case which is executed conditionally.

 \rightarrow <<uses>>: one use case invokes another (like a procedure call);

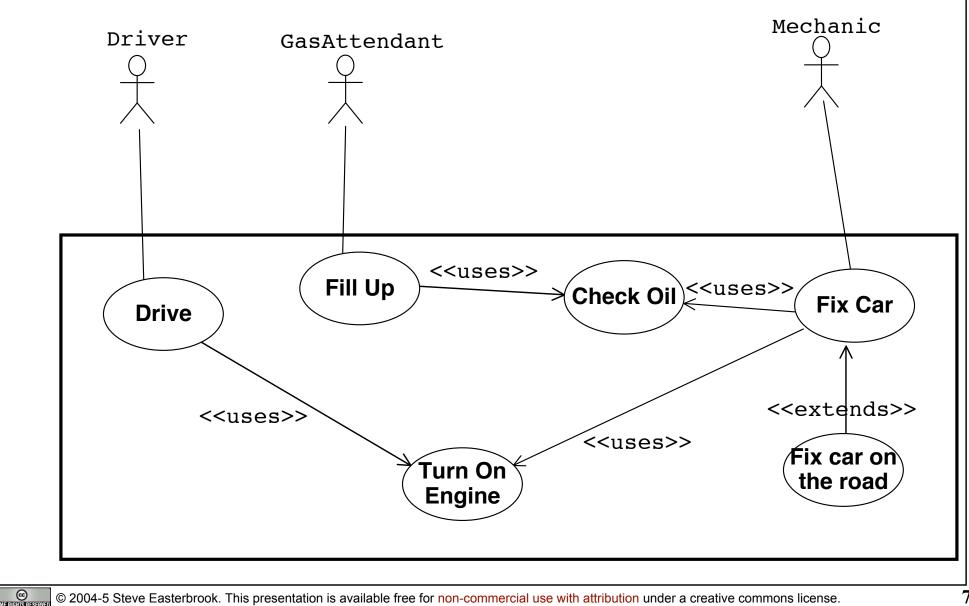
- It used to avoid describing the same flow of events several times
- by puts the common behavior in a use case of its own.





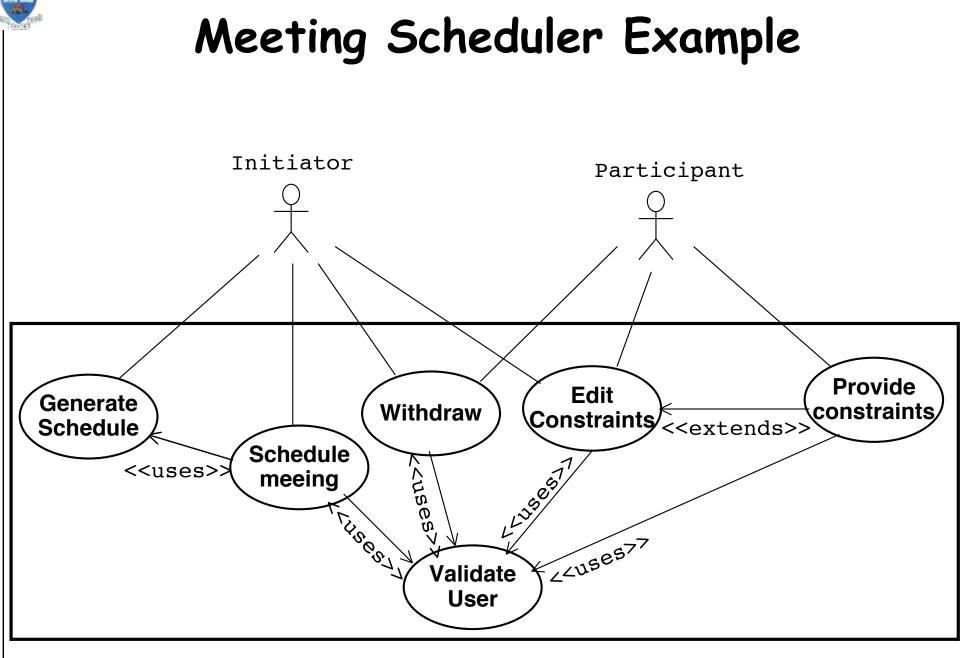
Department of Computer Science

Sample use cases for a car





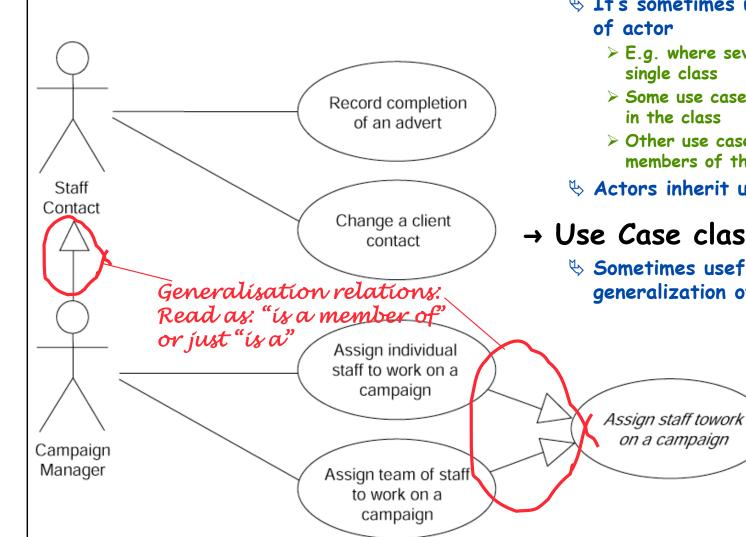
C





Department of Computer Science






\rightarrow Actor classes

- ♥ It's sometimes useful to identify classes
 - \succ E.g. where several actors belong to a
 - > Some use cases are needed by all members
 - > Other use cases are only needed by some members of the class
- ♦ Actors inherit use cases from the class

\rightarrow Use Case classes

Sometimes useful to identify a generalization of several use cases





Identifying Actors

\rightarrow Ask the following questions:

- ♥ Who will be a primary user of the system? (primary actor)
 - > Who will need support from the system to do her daily tasks?
 - > Who or what has an interest in the results that the system produces ?
- Who will maintain, administrate, keep the system working? (secondary actor)
- ♥ Which hardware devices does the system need?
- ♥ With which other systems does the system need to interact with?

→ Look for:

- the users who directly use the system
- also others who need services from the system

University of Toronto



Finding Use Cases

\rightarrow For each actor, ask the following questions:

- ♦ Which functions does the actor require from the system?
- What does the actor need to do ?
- Does the actor need to read, create, destroy, modify, or store some kinds of information in the system ?
- > Does the actor have to be notified about events in the system?
- $\boldsymbol{\boldsymbol{\forall}}$ Does the actor need to notify the system about something?
- **What do those events require in terms of system functionality?**
- Could the actor's daily work be simplified or made more efficient through new functions provided by the system?

Documenting Use Cases

→ For each use case:

- by prepare a "flow of events" document, written from an actor's point of view.
- It describe what the system must provide to the actor when the use case is executed.

\rightarrow Typical contents

- How the use case starts and ends;
- ♦ Normal flow of events;
- Alternate flow of events;
- Exceptional flow of events;

→ Documentation style:

- Schoice of how to represent the use case:
 - > English language description
 - > Collaboration Diagrams
 - Sequence Diagrams

Modelling Sequences of Events

\rightarrow Objects "own" information and behaviour

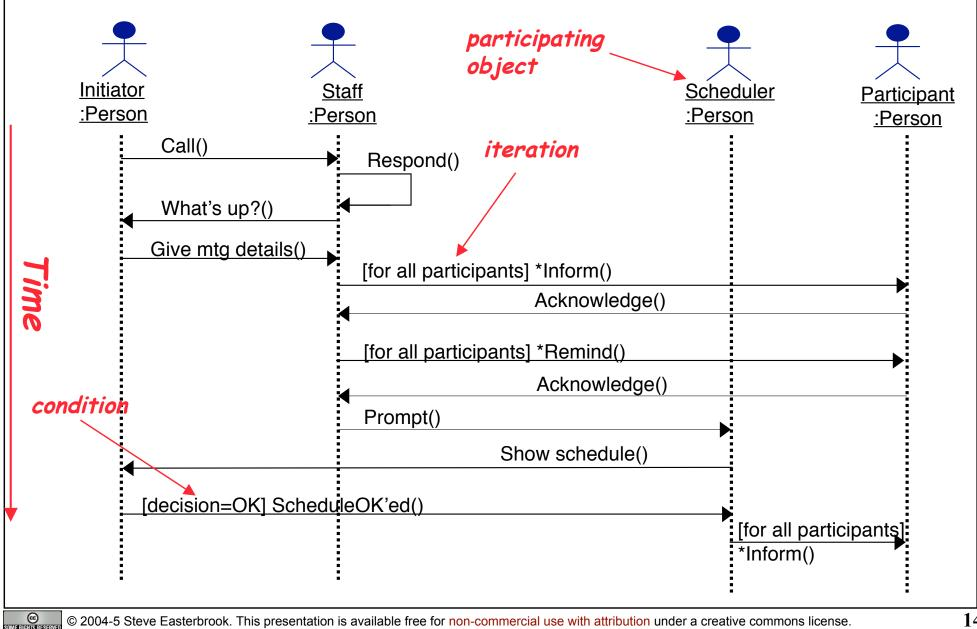
- they have attributes and operations relevant to their *responsibilities*.
- Shey don't "know" about other objects' information, but can ask for it.
- **b** To carry out business processes, objects have to collaborate.
 - \succ ...by sending messages to one another to invoke each others' operations
- ♦ Objects can only send messages to one another if they "know" each other
 - > I.e. if there is an association between them.

→ Describe a Use Case using Sequence Diagrams

- Sequence diagrams show step-by-step what's involved in a use case
 - > Which objects are relevant to the use case
 - > How those objects participate in the function
- \textcircled You may need several sequence diagrams to describe a single use case.
 - > Each sequence diagram describes one possible scenario for the use case
- ♦ Sequence diagrams...
 - > ...should remain easy to read and understand.
 - > ...do not include complex control logic

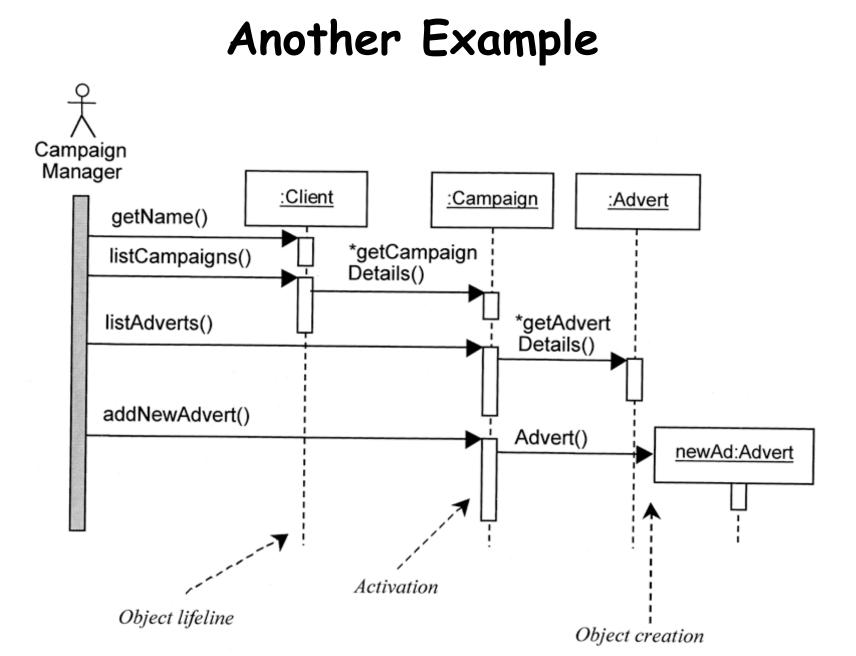






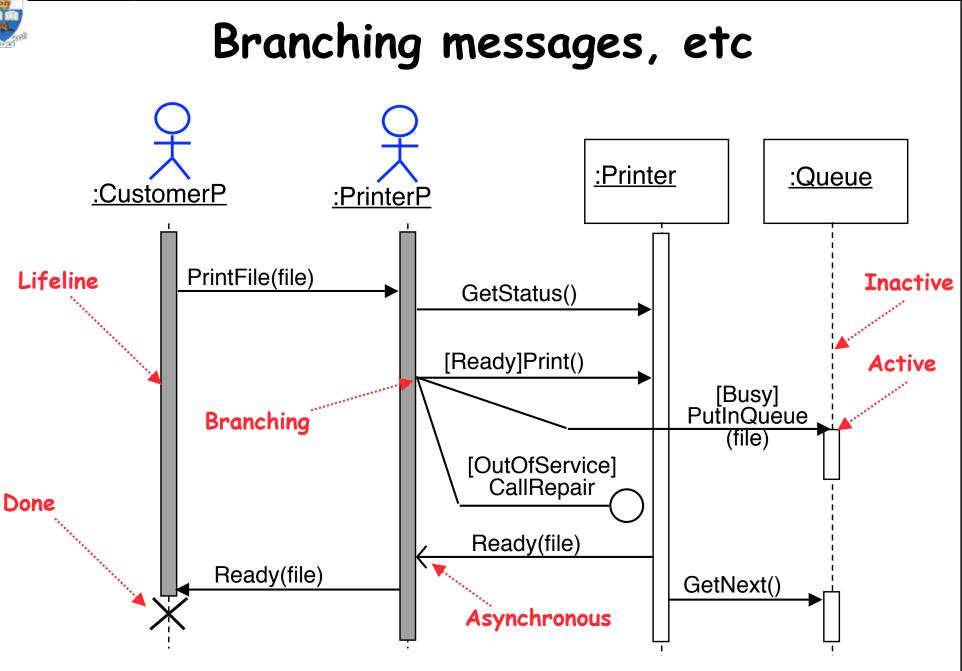








Department of Computer Science



University of Toronto



Don't forget what we're modelling

→ During analysis

- $\boldsymbol{\$}$ we want to know about the application domain and the requirements
- Some develop a course-grained model to show where responsibilities are, and how objects interact
 - > Our models show a message being passed, but we don't worry too much about the contents of each message
 - > To keep things clear, use icons to represent external objects and actors, and boxes to represent system objects.

→ During design

- $\boldsymbol{\boldsymbol{\forall}}$ we want to say how the software should work
- $\boldsymbol{\$}$... so we develop fine-grained models to show exactly what will happen when the system runs
 - \succ E.g. show the precise details of each method call.