

Figure 1: Object shape modeling. Notice that the polygons that define the shape have their vertices along smooth curves. All of these smooth curves can be easily defined and manipulated using the corresponding parametric form. [Source: Wikipedia, author: Unknown]

2 Curves and Geometric Primitives in 2D

Modeling objects for computer graphics involves being able to represent the shape of the object's surface in a way that enables us to manipulate it, transform it, and interact with it. This means we need a mathematical representation of the object's surface. Parametric curves are a powerful means for representing, manipulating, and analyzing simple shapes. In this section we will study parametric curves, their mathematical form, and their geometric properties. While the shape of these curves may appear to be too simple to model realistic objects, in practice they allow us to define a small set of *geometric primitives*; that is, simple geometric shapes such as spheres, ellipsoids, planes, and a few other simple 3D shapes that can be combined to represent objects with a much more complex shape.

In general, we can represent objects of arbitrary shape with collections of geometric primitives, be they curves, or simple surfaces (see Figure 1 as an example). Polygon meshes, which we will later see are used to represent complex objects, are also generated from the mathematical formula for the different surfaces that make up an object.

Finally, light rays, one of the most important components of computer graphics, are modeled and manipulated via their parametric representation. So let's have a look at how parametric curves define shape, and at how their shape can be manipulated.

2.1 Parametric Curves

There are multiple ways to represent curves in two dimensions, each with particular properties that make them suitable for handling specific instances of curves, or for performing particular manipulations on point along the curve:

• **Explicit:** y = f(x), given x, find y.

Example:

The explicit form of a line is y = mx + b. There is a problem with this representation–what about vertical lines?

• Implicit: f(x, y) = 0, or in vector form, $f(\bar{p}) = 0$.

Example:

The implicit equation of a line through \bar{p}_0 and \bar{p}_1 is

$$(x - x_0)(y_1 - y_0) - (y - y_0)(x_1 - x_0) = 0.$$

Intuition:

- The direction of the line is the vector $\vec{d} = \bar{p}_1 \bar{p}_0$.
- So a vector from \bar{p}_0 to any point on the line must be parallel to \vec{d} .
- Equivalently, any point on the line must have direction from \bar{p}_0 perpendicular to $\vec{d}^{\perp} = (d_y, -d_x) \equiv \vec{n}$.
 - This can be checked with $\vec{d} \cdot \vec{d^{\perp}} = (d_x, d_y) \cdot (d_y, -d_x) = 0.$
- The vector $\vec{n} = (y_1 y_0, x_0 x_1)$ is called a **normal** vector.
- So, putting it all together, for any point \bar{p} on the line, we know that $(\bar{p} \bar{p}_0) \cdot \vec{n} = 0$. This is the general form for a line through \bar{p}_0 that is perpendicular (normal) to \vec{n} . If you then substitute $\vec{n} = (y_1 y_0, x_0 x_1)$ into this implicit equation and simplify the dot product, you get the implicit equation above.

Example:

The implicit equation for a circle of radius r and center $\bar{p}_c = (x_c, y_c)$ is

$$(x - x_c)^2 + (y - y_c)^2 = r^2,$$

or in vector form,

$$\|\bar{p} - \bar{p}_c\|^2 = r^2.$$

• **Parametric:** $\bar{p} = \bar{f}(\lambda)$ where $\bar{f} : \mathbb{R} \to \mathbb{R}^2$, may be written as $\bar{p}(\lambda)$ or $(x(\lambda), y(\lambda))$.

Example:

A parametric line through \bar{p}_0 and \bar{p}_1 is

$$\bar{p}(\lambda) = \bar{p}_0 + \lambda \vec{d},$$

where $\vec{d} = \bar{p}_1 - \bar{p}_0$.

Note that bounds on λ must be specified:

- Line segment from \bar{p}_0 to \bar{p}_1 : $0 \le \lambda \le 1$.
- Ray from \bar{p}_0 in the direction of \bar{p}_1 : $0 \le \lambda < \infty$.
- Line passing through \bar{p}_0 and \bar{p}_1 : $-\infty < \lambda < \infty$

Example:

What's the perpendicular bisector of the line segment between \bar{p}_0 and \bar{p}_1 ?

- The midpoint is $\bar{p}(\lambda)$ where $\lambda = \frac{1}{2}$, that is, $\bar{p}_0 + \frac{1}{2}\vec{d} = \frac{\bar{p}_0 + \bar{p}_1}{2}$.
- The line perpendicular to $\bar{p}(\lambda)$ has direction parallel to the normal of $\bar{p}(\lambda)$, which is $\vec{n} = (y_1 y_0, -(x_1 x_0))$.

Hence, the perpendicular bisector is the line $\ell(\alpha) = \left(\bar{p}_0 + \frac{1}{2}\vec{d}\right) + \alpha \vec{n}$.

Example:

Find the intersection of the lines $\bar{l}(\lambda) = \bar{p}_0 + \lambda \vec{d_0}$ and $f(\bar{p}) = (\bar{p} - \bar{p}_1) \cdot \vec{n}_1 = 0$.

Substitute $\bar{l}(\lambda)$ into the implicit equation $f(\bar{p})$ to see what value of λ satisfies it:

$$f\left(\bar{l}(\lambda)\right) = \left(\bar{p}_0 + \lambda \vec{d}_0 - \bar{p}_1\right) \cdot \vec{n}_1$$
$$= \lambda \vec{d}_0 \cdot \vec{n}_1 - (\bar{p}_1 - \bar{p}_0) \cdot \vec{n}_1$$
$$= 0$$

Therefore, if $\vec{d_0} \cdot \vec{n_1} \neq 0$,

$$\lambda^* = \frac{(\bar{p}_1 - \bar{p}_0) \cdot \vec{n}_1}{\vec{d}_0 \cdot \vec{n}_1}$$

and the intersection point is $\bar{l}(\lambda^*)$. If $\vec{d_0} \cdot \vec{n_1} = 0$, then the two lines are parallel with no intersection or they are the same line.

Example: The parametric form of a circle with radius r for $0 \le \lambda < 1$ is

 $\bar{p}(\lambda) = (r\cos(2\pi\lambda), r\sin(2\pi\lambda)).$

This is the polar coordinate representation of a circle. There are an infinite number of parametric representations of most curves, such as circles. Can you think of others?

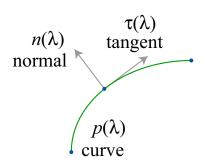
An important property of parametric curves is that it is easy to generate points along a curve by evaluating $\bar{p}(\lambda)$ at a sequence of λ values.

2.1.1 Tangents and Normals

Two vectors related to curves and surfaces are of special interest. The direction that is perpendicular to the curve or surface, and the tangent direction. These vectors will be required for figuring out how an object interacts with light, how bright it will look, and how it reflects or refracts light. The **tangent** to a curve at a point is the instantaneous direction of the curve. The line containing the tangent intersects the curve at a point. It is given by the derivative of the parametric form $\bar{p}(\lambda)$ with regard to λ . That is,

$$\vec{\tau}(\lambda) = \frac{d\bar{p}(\lambda)}{d\lambda} = \left(\frac{dx(\lambda)}{d\lambda}, \frac{dy(\lambda)}{d\lambda}\right).$$

The **normal** is perpendicular to the tangent direction. Often we normalize the normal to have unit length. For closed curves we often talk about an inward-facing and an outward-facing normal. When the type is unspecified, we are usually dealing with an outward-facing normal.



We can also derive the normal from the implicit form. The normal at a point $\bar{p} = (x, y)$ on a curve defined by $f(\bar{p}) = f(x, y) = 0$ is:

$$\vec{n}(\bar{p}) = \nabla f(\bar{p})|_{\bar{p}} = \left(\frac{\partial f(x,y)}{\partial x}, \frac{\partial f(x,y)}{\partial y}\right)$$

1Derivation:

For any curve in implicit form, there also exists a parametric representation $\bar{p}(\lambda) = (x(\lambda), y(\lambda))$. All points on the curve must satisfy $f(\bar{p}) = 0$. Therefore, for any choice of λ , we have:

$$0 = f(x(\lambda), y(\lambda))$$

We can differentiate both side with respect to λ :

$$0 = \frac{d}{d\lambda} f(x(\lambda), y(\lambda)) \tag{1}$$

$$0 = \frac{\partial f}{\partial x} \frac{dx(\lambda)}{d\lambda} + \frac{\partial f}{\partial y} \frac{dy(\lambda)}{d\lambda}$$
(2)

$$0 = \left(\frac{\partial f}{\partial x}, \frac{\partial f}{\partial y}\right) \cdot \left(\frac{dx(\lambda)}{d\lambda}, \frac{dy(\lambda)}{d\lambda}\right)$$
(3)

$$0 = \nabla f(\bar{p})|_{\bar{p}} \cdot \vec{\tau}(\lambda) \tag{4}$$

This last line states that the gradient is perpendicular to the curve tangent, which is the definition of the normal vector.

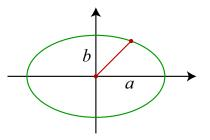
Example:

The implicit form of a circle at the origin is: $f(x, y) = x^2 + y^2 - R^2 = 0$. The normal at a point (x, y) on the circle is: $\nabla f = (2x, 2y)$.

Exercise: show that the normal computed for a line is the same, regardless of whether it is computed using the parametric or implicit forms. Try it for another surface.

2.2 Ellipses

• Implicit: $\frac{x^2}{a^2} + \frac{y^2}{b^2} = 1$. This is only for the special case where the ellipse is centered at the origin with the major and minor axes aligned with y = 0 and x = 0.



• **Parametric:** $x(\lambda) = a\cos(2\pi\lambda), y(\lambda) = b\sin(2\pi\lambda)$, or in vector form

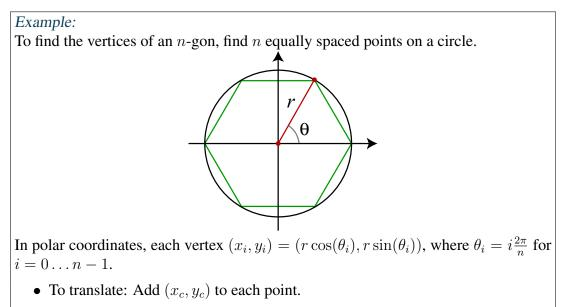
$$\bar{p}(\lambda) = \begin{bmatrix} a\cos(2\pi\lambda) \\ b\sin(2\pi\lambda) \end{bmatrix}.$$

The implicit form of ellipses and circles is common because there is no explicit functional form. This is because y is a multifunction of x.

2.3 Polygons

A polygon is a continuous, piecewise linear, closed planar curve.

- A simple polygon is non self-intersecting.
- A regular polygon is simple, equilateral, and equiangular.
- An **n-gon** is a regular polygon with *n* sides.
- A polygon is **convex** if, for any two points selected inside the polygon, the line segment between them is completely contained within the polygon.



- To scale: Change r.
- To rotate: Add $\Delta \theta$ to each θ_i .